Systems Infrastructure for Data Science

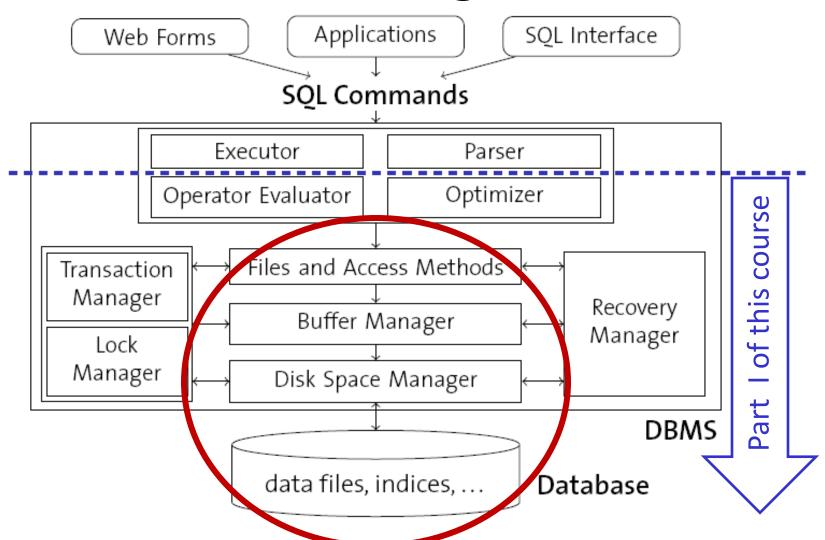
Web Science Group

Uni Freiburg

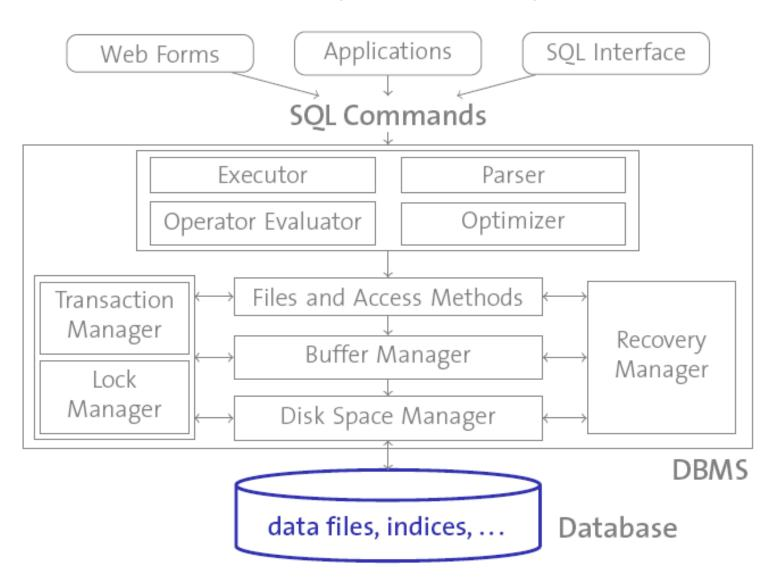
WS 2013/14

Lecture I: Storage


Storage



The Physical Layer



The Memory Hierarchy

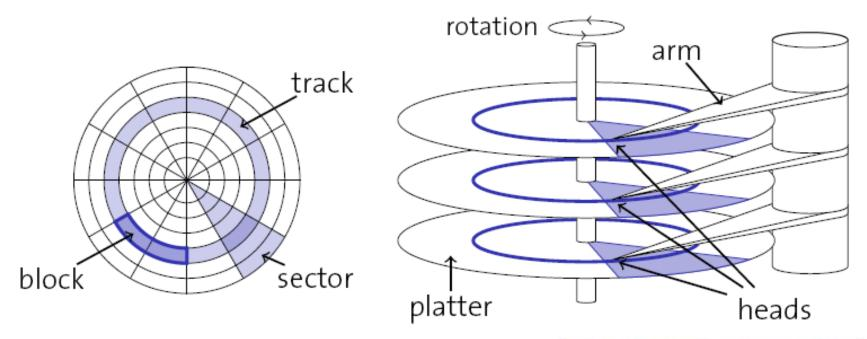


- Fast, but expensive and small memory close to CPU
- Larger, slower memory at the periphery
- We'll try to hide latency by using the fast memory as a cache.

Observations and Trends

- For which gaps were systems designed traditionally?
- Within the same technology:
 - Storages capacities grow fastest
 - Transfer speeds grow moderately
 - Latencies only see minimal changes
- Between the levels
 - Widening latency gap

Magnetic Disks



- A stepper motor positions an array of disk heads on the requested track.
- Platters (disks) steadily rotate.
- Disks are managed in blocks: the system reads/writes data one block at a time.



Access Time

- This design has implications on the access time to read/write a given block:
 - 1. Move disk arms to desired track (seek time t_s).
 - 2. Wait for desired block to rotate under disk head (**rotational delay** t_r).
 - 3. Read/write data (**transfer time** t_{tr}).

access time
$$t = t_s + t_r + t_{tr}$$

Example

Notebook drive Hitachi TravelStar 7K200

- 4 heads, 2 disks, 512 bytes/sector, 200 GB capacity
- average seek time = 10 ms
- rotational speed = 7200 rpm (revolutions per minute)
- transfer rate = \approx 50 MB/s
- > What is the access time to read an 8 KB data block?

```
t = t_s + t_r + t_{tr}
t_s = 10 \text{ ms}
t_r = (60,000/7200)/2 = 4.17 \text{ ms} 
t_{tr} = (8/50,000)*1,000 = 0.16 \text{ ms}
t = 10 + 4.17 + 0.16 = 14.33 \text{ ms}

max = 60,000/7200 \text{ ms}
avg = max/2
```

Sequential vs. Random Access

- > What is the access time to read 1000 blocks of size 8 KB?
- Random access:

```
t_{rnd} = 1000 * t
= 1000 * (t_s + t_r + t_{tr})
= 1000 * (10 + 4.17 + 0.16) = 1000 * 14.33 = 14330 ms
```

Sequential access:

```
\begin{split} t_{seq} &= t_s + t_r + 1000 * t_{tr} + N * t_{track-to-track \, seek \, time} \\ &= t_s + t_r + 1000 * 0.16 \, ms + (16 * 1000)/63 * 1 \, ms \\ &= 10 \, ms + 4.17 \, ms + 160 \, ms + 254 \, ms \approx \textbf{428 ms} \\ // \, N: \, number \, of \, tracks \\ // \, TravelStar \, 7K200: \quad There \, are \, 63 \, sectors \, per \, track. \\ &= \, Each \, 8 \, KB \, block \, occupies \, 16 \, sectors. \\ t_{track-to-track \, seek \, time} = 1 \, ms \end{split}
```

Sequential vs. Random Access

- > What is the access time to read 1000 blocks of size 8 KB?
- Random access:

```
t_{rnd} = 1000 * t
= 1000 * (t_s + t_r + t_{tr})
= 1000 * (10 + 4.17 + 0.16) = 1000 * 14.33 = 14330 ms
```

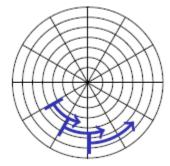
Sequential access:

```
t_{seq} = t_s + t_r + 1000 * t_{tr} + N * t_{track-to-track seek time}
= t_s + t_r + 1000 * 0.16 \text{ ms} + (16 * 1000)/63 * 1 \text{ ms}
= 10 \text{ ms} + 4.17 \text{ ms} + 160 \text{ ms} + 254 \text{ ms} \approx 428 \text{ ms}
```

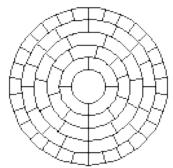
- ➤ Sequential I/O is **much** faster than random I/O.
- >Avoid random I/O whenever possible.

Performance Tricks

- System builders play a number of tricks to improve performance:
 - Track skewing: Align sector 0 of each track to avoid rotational delay during sequential scans.



- Request scheduling: If multiple requests have to be served, choose the one that requires the smallest arm movement (SPTF: Shortest Positioning Time First).
- Zoning: Outer tracks are longer than the inner ones. Therefore, divide outer tracks into more sectors than inners.



Evolution of Hard Disk Technology

 Disk latencies have only marginally improved over the last years (≈ 10% per year).

• But:

- Throughput (i.e., transfer rates) improve by ≈ 50% per year.
- Hard disk capacity grows by ≈ 50% every year.

• Therefore:

Random access cost hurts even more as time progresses.

Ways to Improve I/O Performance

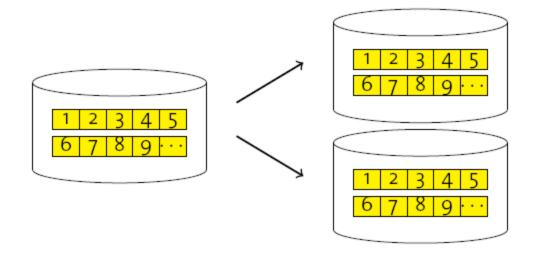
The latency penalty is hard to avoid.

• But:

- Throughput can be increased rather easily by exploiting parallelism.
- Idea: Use multiple disks and access them in parallel.
- > TPC-C: An industry benchmark for OLTP
- The #1 system in 2008 (an IBM DB2 9.5 database on AIX) uses:
 - 10,992 disk drives (73.4 GB each, 15,000 rpm) (!)
 - connected with 68 x 4 Gbit Fibre Channel adapters,
 - yielding 6M transactions per minute.

Disk Mirroring

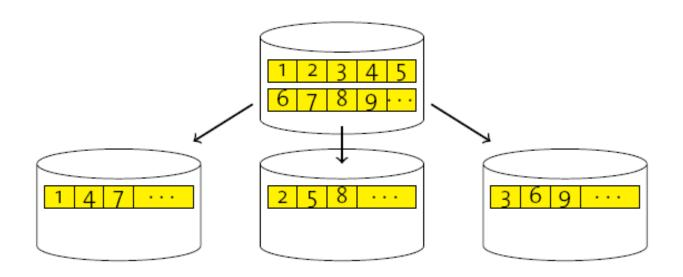
Replicate data onto multiple disks:



- > I/O parallelism only for **reads** (writes must be sequential to keep consistency).
- Improved failure tolerance (can survive one disk failure).
- > No parity (no extra information kept to recover from disk failures).
- This is also known as RAID 1 ("mirroring without parity").
 (RAID = Redundant Array of Inexpensive Disks)

Disk Striping

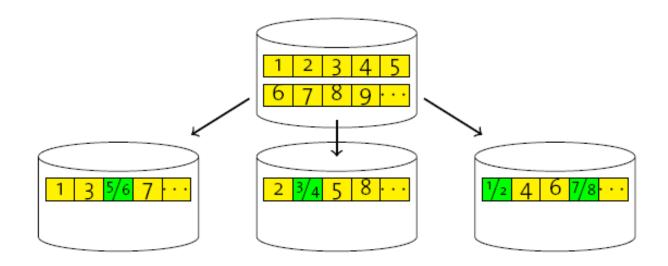
Distribute data into equal-size partitions over multiple disks:



- > Full I/O parallelism (both reads and writes).
- No parity.
- High failure risk (here: 3 times risk of single disk failure)!
- This is also known as **RAID 0** ("striping without parity").

Disk Striping with Parity

Distribute data and parity information over disks:



- ➤ High I/O parallelism.
- > Fault tolerance: one disk can fail without data loss.
- > This is also known as **RAID 5** ("striping with distributed parity").

Other RAID Levels

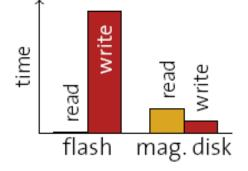
- RAID 0: block-level striping without parity or mirroring
- RAID 1: mirroring without parity or striping
- RAID 2: bit-level striping with dedicated parity
- RAID 3: byte-level striping with dedicated parity
- RAID 4: block-level striping with dedicated parity
- RAID 5: block-level striping with distributed parity
- RAID 6: block-level striping with double distributed parity

Modern Storage Alternatives

- (Flash-based) Solid-State Disk (SSD)
- Phase-Change Memory (PCM)
- Storage-Area Network (SAN)
- Cloud-based Storage (e.g., Amazon S3)

Solid-State Disks

- Solid-State Disks (SSDs), mostly based on flash memory chips, have emerged as an alternative to conventional hard disks.
 - SSDs provide very low-latency random read access.
 - Random writes, however, are significantly slower than on traditional magnetic drives.



- Pages have to be **erased** before they can be updated.
- Once pages have been erased, sequentially writing them is almost as fast as reading.
- Adapting databases to these characteristics is a current research topic.
- > Koltsidas and Viglas, "Flashing up the Storage Layer", VLDB Conference, 2008.

Phase-Change Memory

- More recently, Phase-Change Memory (PCM)
 has been emerging as an alternative to flash.
- It incurs lower read and write latency compared to both flash memory and magnetic disks.
- Currently mostly used in mobile devices; is expected to become more common in the near future.
- ➤ Chen, Gibbons, Nath, "Rethinking Database Algorithms for Phase Change Memory", CIDR Conference, 2011.

Network-based Storage

- The network is **not** a bottleneck any more:
 - Hard disk: 150 MB/s
 - Serial ATA: 600 MB/sUltra-640 SCSI: 640 MB/s
 - 10 gigabit Ethernet: 1,250 MB/s (latency ~ μs)
 Infiniband QDR: 12,000 MB/s (latency ~ μs)
 - For comparison:PC2-5300 DDR2-SDRAM (dual channel) = 10.6 GB/sPC3-12800 DDR3-SDRAM (dual channel) = 25.6 GB/s
- > Why not use the network for database storage?

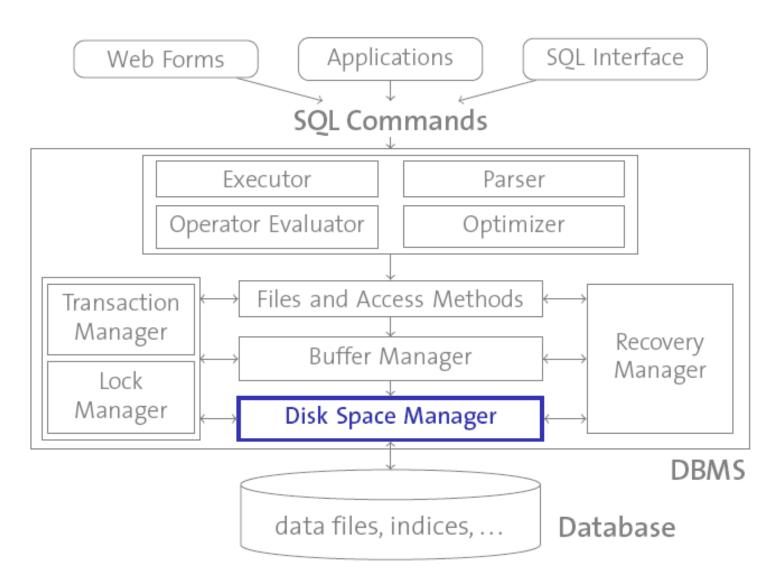
Storage Area Network (SAN)

- Block-based network access to storage
 - Seen as logical disks ("Give me block 4711 from disk 42.")
 - Unlike network file systems (e.g., NFS)
- SAN storage devices typically abstract from RAID or physical disks, and present logical drives to the DBMS.
 - Hardware acceleration and simplified maintainability
- Typically local networks with multiple servers and storage resources participating
 - Failure tolerance and increased flexibility

Grid or Cloud Storage

- Some big enterprises employ clusters with thousands of commodity PCs (e.g., Google, Amazon):
 - system cost ↔ reliability and performance
 - use massive replication for data storage
- Spare CPU cycles and disk space can be sold as a **service**.
- Amazon's "Elastic Computing Cloud (EC2)"
 - Use Amazon's compute cluster by the hour (~ 10 cents/hour).
- Amazon's "Simple Storage Systems (S3)"
 - "Infinite" store for objects between 1 Byte and 5 GB in size, with a simple key → value interface.
 - Latency: 100 ms to 1 s (not impacted by load)
 - Pricing ≈ disk drives (but additional cost for access)
- > Build a database on S3? (Brantner et al., SIGMOD'08 Conference)

Managing Space



Managing Space

The disk space manager

- abstracts from the gory details of the underlying storage
- provides the concept of a page (typically 4–64 KB) as a unit of storage to the remaining system components
- maintains the mapping

page number → physical location

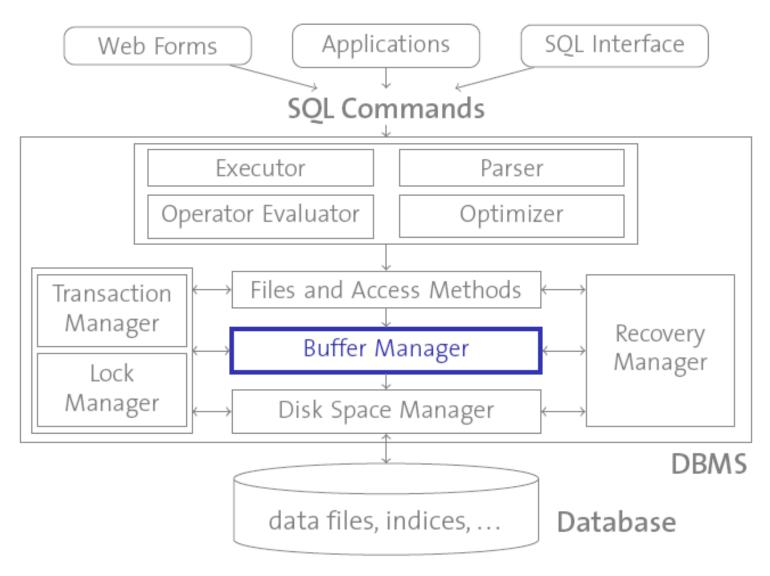
where a physical location could be, e.g.,

- an OS file name and an offset within that file, or
- head, sector, and track of a hard drive, or
- tape number and offset for data stored in a tape library.

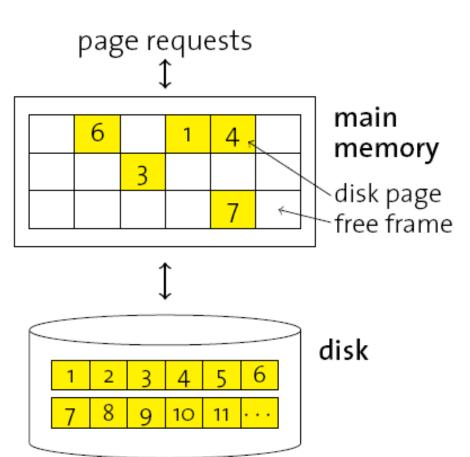
Empty Pages

- The disk space manager also keeps track of used/free blocks.
 - 1. Maintain a linked list of free pages
 - When a page is no longer needed, add it to the list.
 - 2. Maintain a bitmap with one bit for each page
 - Toggle bit n when page n is (de-)allocated.

Buffer Manager



Buffer Manager



The buffer manager

- mediates between external storage and main memory
- manages a designated main memory area, the **buffer pool** for this task.
- Disk pages are brought into memory as needed and loaded into memory frames.
- A replacement policy decides which page to evict when the buffer is full.

Interface to the Buffer Manager

 Higher-level code requests ("pins") pages from the buffer manager and releases ("unpins") pages after use.

```
pin(pageno)
```

Request page number pageno from the buffer manager, load it into memory if necessary. Returns a reference to the frame containing pageno.

```
unpin(pageno,dirty)
```

Release page number pageno, making it a candidate for eviction. Must set dirty=true if the page was modified.

Implementation of pin()

```
1 Function: pin(pageno)
if buffer pool already contains pageno then
      pinCount(pageno) \leftarrow pinCount(pageno) + 1;
      return address of frame holding pageno;
  else
      select a victim frame v using the replacement policy;
6
      if dirty (v) then
          write v to disk;
      read page pageno from disk into frame v;
      pinCount(pageno) \leftarrow 1;
10
      dirty(pageno) \leftarrow false;
11
      return address of frame v;
12
```

Implementation of unpin()

Page Replacement

- Only frames with pinCount=0 can be chosen for replacement.
- If no such frames, the buffer manager has to wait until there is one.
- If many such frames, one is chosen based on the buffer manager's replacement policy.

Page Replacement Policies

- The effectiveness of the buffer manager's caching functionality can depend on the replacement policy it uses, e.g.,
- Least Recently Used (LRU)
 - Evict the page whose latest unpin() is the longest ago.
- Most Recently Used (MRU)
 - Evict the page that has been unpinned the most recently.
- Random
 - Pick a victim randomly.

Buffer Management in Reality

Prefetching

- Buffer managers try to anticipate page requests to overlap CPU and I/O operations.
 - **Speculative prefetching:** Assume sequential scan and automatically read ahead.
 - **Prefetch lists:** Some database algorithms can instruct the buffer manager with a list of pages to prefetch.

Page fixing/hating

- Higher-level code may request to fix a page if it may be useful in the near future (e.g., index pages).
- Likewise, an operator that hates a page won't access it any time soon (e.g., table pages in a sequential scan).

Partitioned buffer pools

E.g., separate pools for indices and tables.

Database Systems vs. Operating Systems

Didn't we just re-invent the operating system?

Yes,

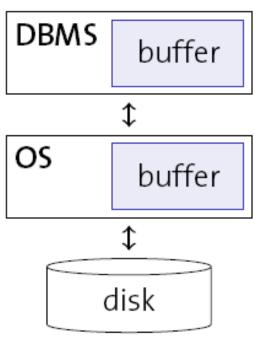
 disk space management and buffer management very much look like file management and virtual memory in OSs.

But,

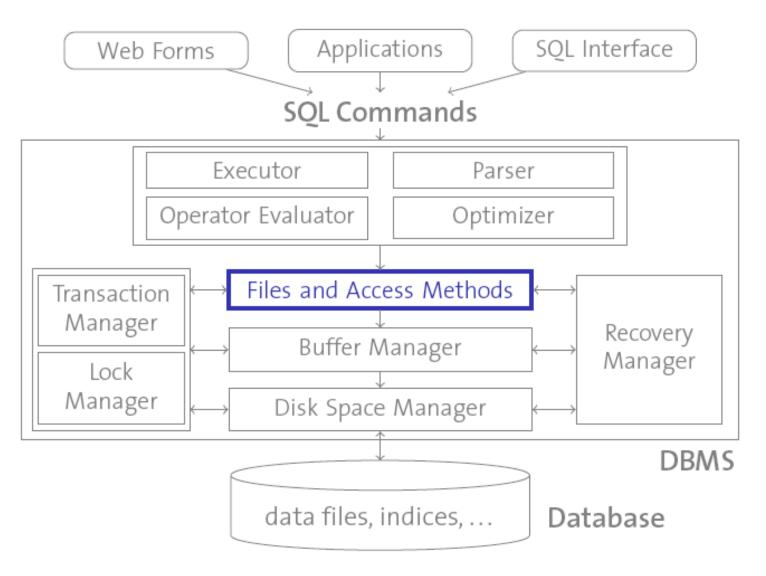
- a DBMS may be much more aware of the access patterns of certain operators (prefetching, page fixing/hating),
- concurrency control often calls for a defined order of write operations,
- technical reasons may make OS tools unsuitable for a database (e.g., file size limitation, platform independence).

Database Systems vs. Operating Systems

- In fact, DBMS and OS systems sometimes interfere.
 - Operating system and buffer manager effectively buffer the same data twice.
 - Things get really bad if parts of the DBMS buffer get swapped out to disk by OS VM manager.
 - Similar problems: scheduling (Linux 3.6 vs. Postgres)
 - Classical approach: databases try to turn off OS functionality as much as possible.
 - Ongoing Research:
 New interfaces, cooperation, e.g. COD at CIDR 2013

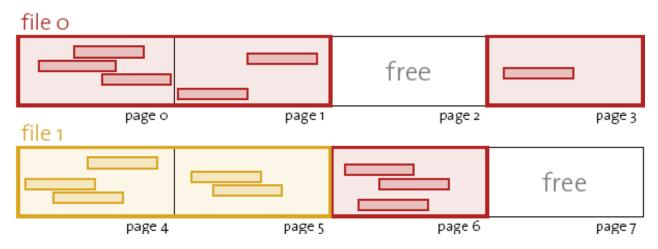


Files and Records



Database Files

- So far we have talked about pages. Their management is oblivious with respect to their actual content.
- On the conceptual level, a DBMS manages tables of tuples and indices (among others).
- Such tables are implemented as files of records:
 - A file consists of one or more pages.
 - Each page contains one or more records.
 - Each record corresponds to one tuple.



Inside a Page

ID	NAME	SEX
4711	John	M
1723	Marc ——	<u>-M</u> -
6381	Betty	F

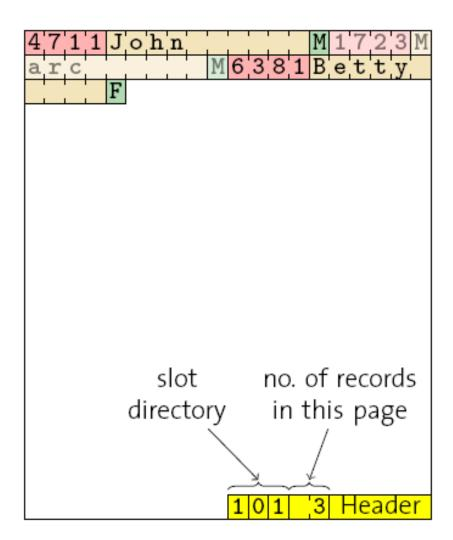
• record identifier (rid):

<pageno, slotno>

record position (within page):
 slotno x bytes per slot

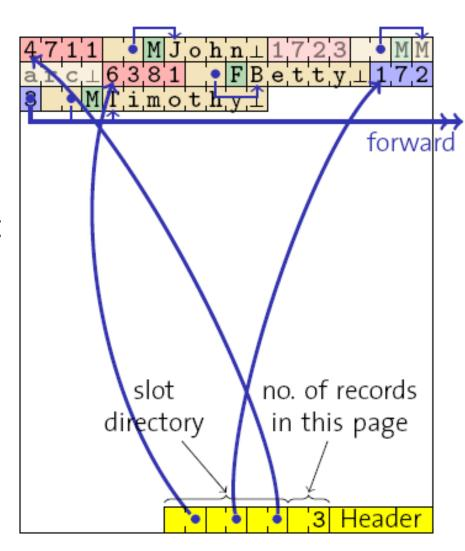
• Tuple **deletion**?

- record id shouldn't change
- slot directory (bitmap)



Inside a Page: Variable-sized Fields

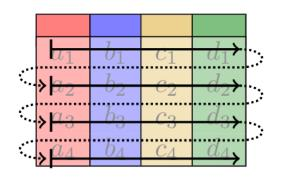
- Variable-sized fields moved to end of each record.
 - Placeholder points to location.
- Slot directory points to start of each record.
- Records can move on page.
 - E.g., if field size changes.
- Create "forward address" if record won't fit on page.

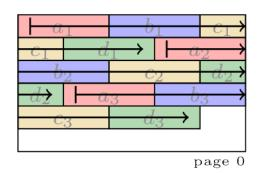


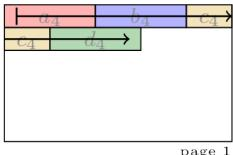
(Figures by Jens Teubner, ETH)

Variants of page layout

Row-wise

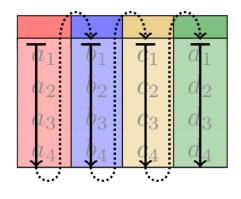


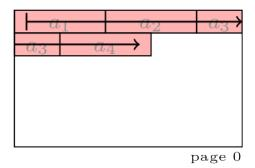


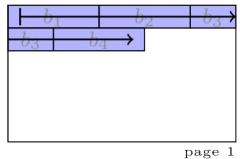


page 1

Column-wise







Row Stores vs. Column Stores

- Which one is better?
- For what?
- Some ideas for evaluation:
 - How many attributes to tuples have? How many of them are read in a typical query
 - How would they deal with different levels of the storage hierarchy?
 - What happens on an update?
 - Which one would compress better?

Summary

